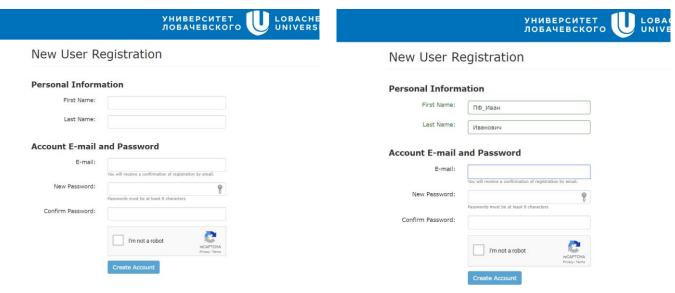
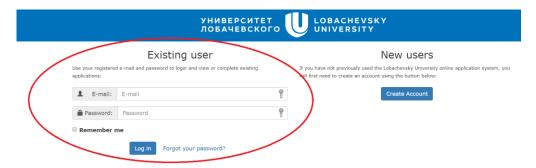
## HOW TO APPLY FOR THE FIRST YEAR AT OUR UNIVERSITY

- 1) Go to http://eng.unn.ru/admissions/apply-now
- 2) Find the text: In order to submit the application please click <a href="here.">here.</a> Click on it.
- 3) Complete all the fields.



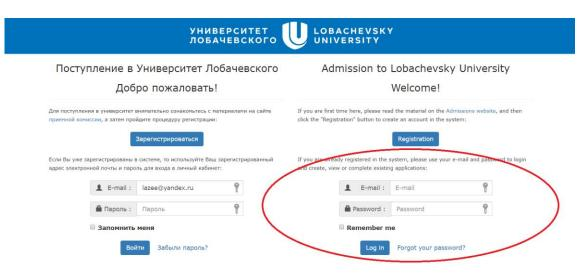
- 4) On the specified e-mail you will receive a confirmation of registration.
- 5) Confirm your registration.



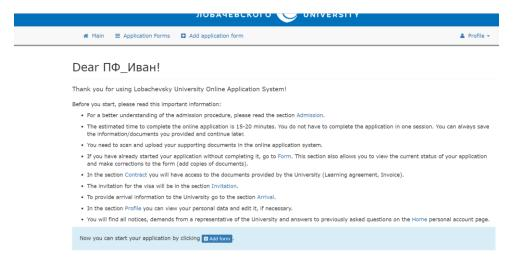
6) Choose the level of study you are going to course.



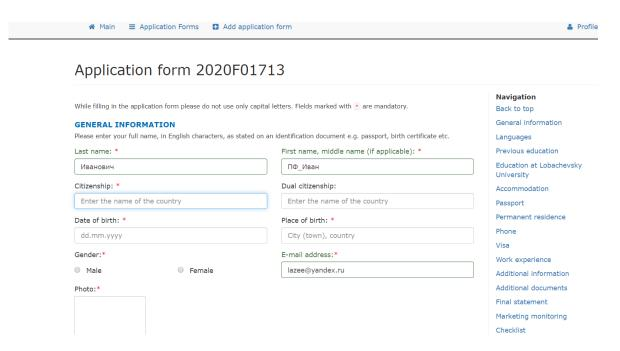
7) Enter your login and password again.



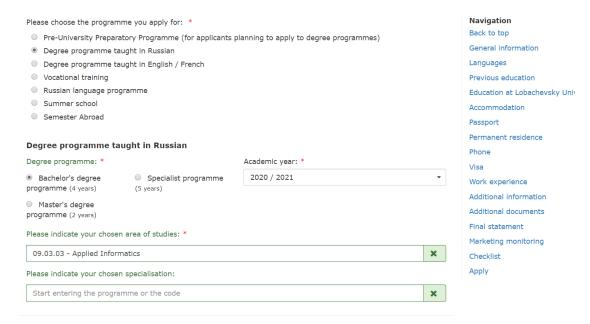
8) To start your application click on ADD FORM.



9) Complete all the obligatory fields.



#### 10) Complete carefully the information about your future studies.



## 11) Russian language proficiency - choose option 1!

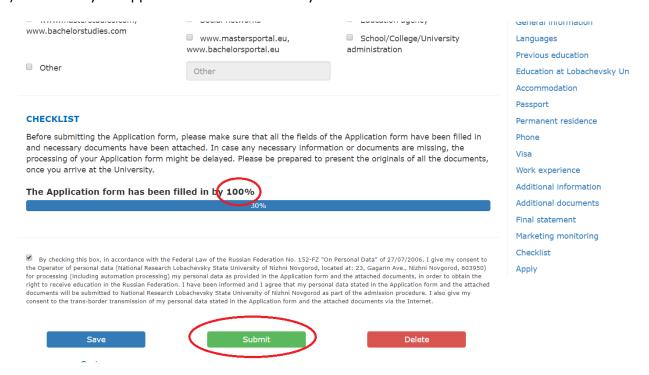
Russian language proficiency: \*

I have completed an academic qualification in a country where Russian is the main language spoken

I have sat / will sit an Russian Language Proficiency Test

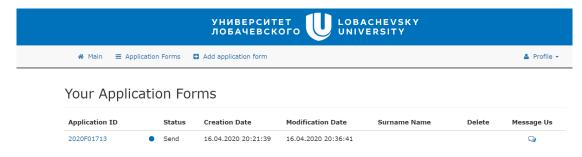
Neither of these describes me

#### 12) Make sure your application form is filled in by 100%!



13) Click on SUBMIT.

## 14) Your application has been sent.



# 15) You will receive a confirmation to your email.

